Bloomfield High School School Accountability Plan 2017-2018

Bloomfield Public Schools Theory of Action

The Bloomfield Public Schools will successfully implement a comprehensive and collaborative accountability system characterized by data-supported planning and decision-making practices at every level, leading to strengthened adult work throughout the district. As a result, learning for all students substantially improves, and is sustained over time.

Bloomfield Public Schools Vision

The Bloomfield Public Schools will be a high-performing district with a positive climate of inclusion, an expectation of competitive academic achievement and a culture of meaningful parent and community engagement.

Bloomfield High School Vision

BHS graduates will be academically, socially, emotionally and technologically equipped to gain access, adapt and graduate from the most competitive colleges, universities, and or training programs to pursue purposeful professions and careers in order to become civic minded and service-oriented citizens in a pluralistic society.

Bloomfield High School Theory of Action

Bloomfield High School will build instructional capacity through the data team process, ensure teachers focus on the effective use of meta-cognitive skills and strategies with fidelity across all content areas, provide instructional and assessment resources, and deliver instructional and assessment resources, resulting in high-leverage instruction with clear improvement of student learning.

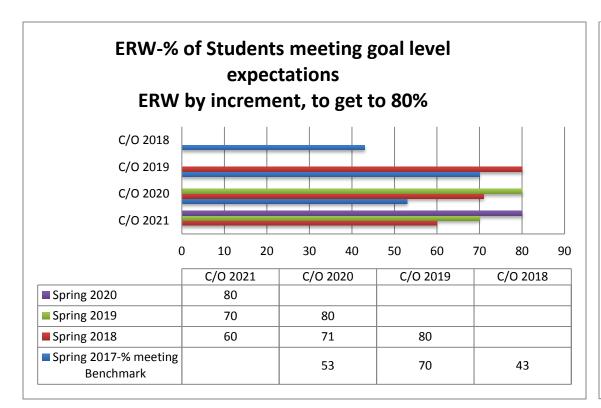
Holistic Accountability	Bloomfield High School will work collaboratively across all three data team levels to analyze data, engage in rich discourse around monitoring progress towards achieving district and school accountability goals, and develop high leverage strategies that lead to changes in adult practices, which result in increased student achievement.
Rigorous Curriculum, Instruction and Assessment	Bloomfield High School will implement a standards-based literacy and numeracy curriculum, research-based instructional practices, and a rigorous and relevant assessment program across all content areas. to align with the rigor of CT Core State Standards, Social Studies frameworks, Next Generation Science Standards, (NGSS), World Language, Career Technical Educational (CTE), National Core Arts Standards and the Redesigned PSAT/SAT Suite of Assessments.
Positive School Climate	Bloomfield High School will create a supportive community that demonstrates enthusiasm for learning and respect toward all students and staff.
Family and Community Engagement	Bloomfield High School will have thriving home-school partnerships that value and utilize the knowledge and skills of families and community stakeholders to enhance overall student achievement.

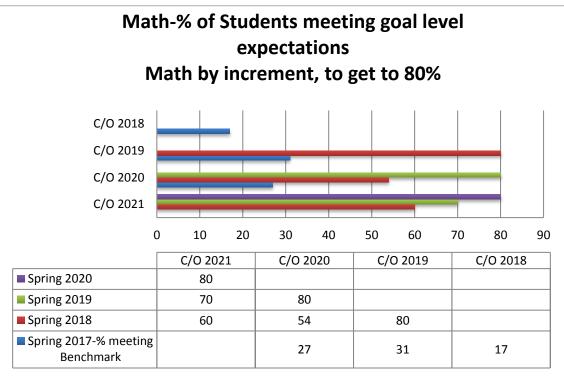
Bloomfield High School, School-wide Data Team

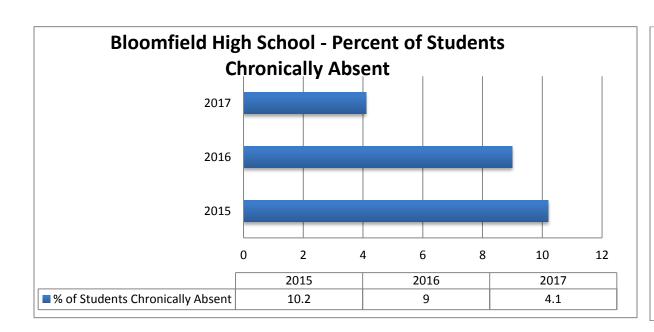
Dan Moleti, Principal
Dr. Beryl Irene Bailey, Director of Literacy
Jesse White, Principal on Assignment
Ross Hanson, Math Coach 7-12
Tom Poland, Dean of Students
Allison Borawski, World Language
Mary LeBlond, Agri-science
Stephanie Lockhart, Social Studies
Frank Macchi, Social Studies
Shannon Trombino, Guidance
Dhana Tulloch-Reid, PE

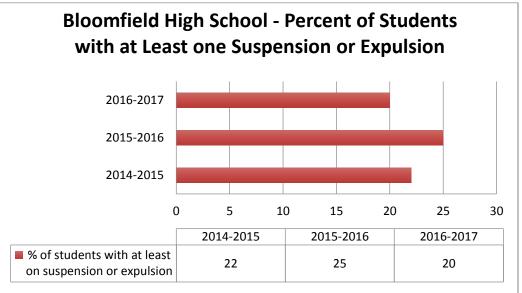
Bloomfield High School Next Generation Accountability Report: 2015-2016

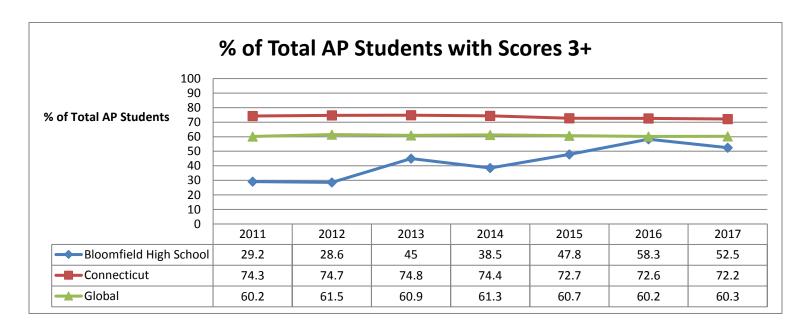
No:	Indicator	Index/ Rate	Target	Points Earned	Max Points	% Points Earned	State Avg Index/Rate	Distance to State Target	Annual Change to Meet State Target in 3 Years	BPS Target	Distance to Bloomfield Target	Annual Change to Meet Bloomfield Target in 3 Years
1a.	ELA Performance Index – All Students	49.0	75	65.4	100	65.4%	67.7	26	8.7	80	31	10.4
1b.	ELA Performance Index – High Needs Students	44.9	75	59.9	100	59.9%	56.7	30.1	10	80	35.1	11.7
1c.	Math Performance Index – All Students	47.4	75	63.2	100	63.2%	61.4	27.6	9.2	80	32.6	10.9
1d.	Math Performance Index – High Needs Students	43.9	75	58.6	100	58.6%	49.9	31.1	10.4	80	36.1	12.1
1e.	Science Performance Index – All Students	50.1	75	66.9	100	66.9%	57.5	24.9	8.3	80	29.9	10
1f.	Science Performance Index – High Needs Students	46.0	75	61.4	100	61.4%	47.0	29	9.7	80	34	11.4
2a.	ELA Avg. Percentage of Growth Target Achieved – All Students	N/A	100				63.8%			100		
2b.	ELA Avg. Percentage of Growth Target Achieved – High Needs Students	N/A	100				58.3%			100		
2c.	Math Avg. Percentage of Growth Target Achieved – All Students	N/A	100				65.0%			100		
2d.	Math Avg. Percentage of Growth Target Achieved – High Needs Students	N/A	100				57.4%			100		
4a.	Chronic Absenteeism – All Students	9.0%	<=5%	42.0	50	84.0%	9.6%	6	-1.3	4.9	-4.1	1.4
4b.	Chronic Absenteeism – High Needs Students	10.8%	<=5%	38.5	50	77.0%	15.6%	-5.8	-2	4.9	-5.9	-2
5	Preparation for CCR – % taking courses	72.9%	75%	48.6	50	97.2%	67.6%	2.1	0.7	100	27.1	9.1
6	Preparation for CCR – % passing exams	25.2%	75%	16.8	50	33.6%	40.7%	49.8	16.6	100	74.8	25
7	On-track to High School Graduation	80.9%	94%	43.0	50	86.1%	85.1%	13.1	4.4	100	19.1	6.4
8	4-year Graduation - All Students (2015 Cohort)	87.1%	94%	92.7	100	92.7%	87.2%	6.9	2.3	100	12.9	4.3
9	6-year Graduation - High Needs Students (2013 Cohort)	95.7%	94%	100.0	100	100.0%	78.6%	-1.7	М	100	4.3	1.5
10	Postsecondary Entrance (Class of 2015)	74.4%	75%	99.2	100	99.2%	71.9%	.6	.2	95	20.6	6.9
11	Physical Fitness (estimated part rate) and (fitness rate)	67.8%	75%	10	50	20.1%	89.2% 50.5%	7.2	2.4	95	27.2	9.1
12	Arts Access	49.1%	60%	40.9	50	81.9%	47.5%	10.9	3.7	100	50.9	17
	Accountability Index			907.0	1250	72.6%						











Area of Strategic Work: Holistic Accountability

Vision Statement: By June 2018, all Bloomfield High School certified staff will engage in high functioning interdisciplinary data teams that analyze student work and data and adjust

instruction to promote the academic, social, emotional, and technological development of all students to ensure they graduate college and career ready.

Core Strategies	Staff/Team	Resources and	Action Steps	Fidelity	Timeline	Measures of	Intended Outcomes
	Leading the	Learning		Indicators		Adult Progress	(Early Evidence, Short
	work	Needed					Term Impact, Longer
							Term Outcomes)
Bloomfield High	Bloomfield High	Time	Data team	All	September,	Most data	Increased in student
School's certified	School	Scheduling	assignments	schedules	2017	teams meet	achievement through
staff will participate	Leadership Team	Flexibility	and schedules	and data	through	weekly. All data	the,
in and have	Math Coach 7-12	Data	will be made	meeting	June, 2018	teams meet a	Analysis of student work
membership on at	Dean of Students	Five Step Data	available for	agendas,		minimum once	Job embedded
least one	Department	Team Process	all staff on the	attendance	Interdisciplin	monthly.	professional
interdisciplinary	Coordinators		Shared Drive.	sheets, and	ary data		development
data team at least	Teacher Leaders		The data team	minutes	teams meet	All data team	Vetting of tasks and
two times per			schedule will	will be	weekly	minutes are	assessments
month.			be	maintained	within the	made available,	Collaborative scoring of
			communicate	as a copy	school day.	inclusive of a	tasks and assessments
			d with Central	for		percentage of	as measured by
			Office to be	records,	Grade level	meeting time	targeted growth on the
			included in	reported	data teams	dedicated to:	Degrees of Reading
			the district's	as process	meet	Analysis of	Power Assessment,
			data team	data to the	monthly	student work	Performance Tasks, AP,
			calendar.	District		Analysis of data	Perkins, NGSS
				Data Team	School-wide	and	Assessment, ACT,
			Data team	and be	data team	collaborative	Accuplacer and the
			assignments	stored for	meets	scoring	Redesigned PSAT/SAT as
			and schedules	upcoming	monthly.	Vetting of	measured by the
			will be made	NEASC		common	assessments given in
			available for	Accreditati		formative	the spring, 2018.
			all staff on the	on visit in		assessments,	
			Shared Drive.	the Fall,		performance	
			The data team	2016 and			

	schedule will	for future	tasks and	The performance
	be	reference.	benchmarks	index of the 11th
	communicate		Determining	grade students on
	d with Central		instructional	the Evidenced-
	Office to be		"next steps"	based Reading and
	included in		CLOSE Reading	Writing section of
	the district's		Surveys for	the Redesigned SAT
	data team		literacy and	will increase from
	calendar.		numeracy	50.5 to 60.9 as
			Distractor	measured by the
	All certified		writing	Redesigned SAT
	staff will		Rationale	administered in
	receive/revie		writing	April 2018. Increase
	w		Assessment	based on the annual
	introduction		validity protocol	change for
	professional		High effect size	Bloomfield High
	development		strategies	School to meet the
	in the 5 Step			district target of 80
	Data Team			by the year 2020.
	Process			,,,,,,,,,,,,,,,,,,,,,,,,,,,,,,,,,,,,,,,
				The performance
	Each data	Each Data	In January 2017,	index of the 11th
	team will	Team will	and June 2018, all	grade students on
	score an	follow the	data teams will	the Math section of
	average of	Five Step	complete the	the Redesigned SAT
	"Exemplary"	Process	Standards of Data	will increase from
	on the	and	Teams Survey to	45.8 to 56.7 as
	Standards of	conduct a	determine areas of	measured by the
	Data Teams	comprehen	strengths and	Redesigned SAT
	Rubric.	sive	growth as it pertains	administered in
		analysis	to the five step data	April 2018. Increase
		through:	team process.	based on the annual
		0	,	change for
				Bloomfield High
				Biodifficia filbii

				Data collection/ analysis Identifying strengths and areas for/of growth through the analysis of student work and the vetting of CFAs and performan ce tasks Setting goals Selecting instruction al strategies 5. Determinin		Produce a graphic of Bloomfield High School's data team process as a way of illustrating the continuum of adult action and practice. In October, January, and June all data teams will complete the Instructional Data Team Self-Assessment	School to meet the district target of 80 by the year 2020. • The current SPI of Bloomfield High School will increase to 80.0 by February, 2019 as measured by the targeted growth rate set by the State of Connecticut Department of Education on the Next Generation Accountability Index.
				5. Determinin			
				g results indicators			
Data teams will analyze data of school/district based benchmark assessments, Common Formative	Bloomfield High School Leadership Team Math Coach 7-12 Dean of Students	TimeSchedulingFlexibility	Bloomfield High School data teams will analyze:	Student data will be communic ated and tracked	September, 2017 through June, 2018	Bloomfield High School leadership team will report student progress using a	Increased in student achievement through the, Analysis of student work Job embedded professional development

Assessments (CFA),	Department	•	Five	Academic/	through	Interdisciplin	tiered	Vetting of tasks and
Performance Tasks	Coordinators		Step	Achievement	the data	ary data	approach.	assessments
and Standardized	Teacher Leaders		Data	Data	team	teams meet	100% percent of	Collaborative scoring of
Assessments			Team	Assessment	process.	weekly	Bloomfield High	tasks and assessments
including Advanced			Process	Data Portfolio		within the	School students	as measured by
Placement, Perkins,		•	College	Student	Data will	school day	below grade	targeted growth on the
NGSS Assessment ,			board	Programming	be		level will show	Degrees of Reading
PSAT/SAT, ACT, and			Data	Process Data	uploaded	Grade level	academic	Power Assessment,
Accuplacer to drive		•	Data	(e.g. Course	into	data teams	improvement	Performance Tasks, AP,
instruction in the			uploade	Syllabi,	Performan	meet	above normal	Perkins, NGSS
classrooms.			d into	Curriculum	ce Plus,	monthly	annual growth	Assessment , ACT,
			Perform	Maps, Unit	Parent		on the Degrees	Accuplacer and the
			ance	Assessments,	Tracker	School-wide	of Reading	Redesigned PSAT/SAT as
			Plus	Professional	and kept in	data team	Power	measured by the
				Development	data	meets	Assessment,	assessments given in
				sessions, Data	portfolios.	monthly	Performance	the spring, 2018.
				team			Tasks, AP,	
				meetings	Teachers		Perkins, NGSS	
				held)	will use the		Assessment,	 The performance
				Culture,	data to		ACT, Accuplacer	index of the 11th
				climate, and	adjust		and the	grade students and
				discipline data	instruction		Redesigned	the ELA Avg.
				Parent and	to meet		PSAT/SAT as	Percentage of
				community	the needs		measured by	Growth Target
				engagement	of all		the assessments	Achieved on the
				data including	students.		given in the	Evidenced-based
				parent logs			spring, 2018.	Reading and Writing
				and <i>Parent</i>			More than one	section of the
				Tracker			year below	Redesigned SAT will
							grade level must	be at least 64% as
							make at least	measured by the
							two years	Redesigned SAT
							growth or more	administered in
								April 2018. Increase

		grade le make at 1.5 year growth On grad must m least a c growth Bloomfi School v realize a reduction percent	School to meet the district target of 80 by the year 2020. The performance index of the 11th grade students and the Math Avg. Percentage of Growth Target Achieved on the Redesigned SAT will be at least 65% as measured by the Redesigned SAT administered in April 2018. Increase based on the annual change for Bloomfield High School to meet the
--	--	---	---

			Generation Accountability Index
			The % of students taking a CCR course at Bloomfield High School will increase from 72.9% to 83% as measured by the district's three year growth plan in accordance to the Next Generation Accountability index
			• The % of students passing a CCR exam at Bloomfield High School will increase from 25.2% to 50.2% as measured by the district's three year growth plan in accordance to the Next Generation Accountability index
			 The % of students passing the physical fitness assessment at Bloomfield high School will increase from 50.5% to 65.3

			% as measured by the district's three year growth plan in accordance to the Next Generation Accountability index
			The % of students having access to the Arts at Bloomfield High School will increase from 49.1% to 66.1% as measured by the district's three year growth plan in accordance to the Next Generation Accountability index

Area of Strategic Work: Rigorous Curriculum, Instruction, and Assessment

Vision Statement: By June 2018, the Bloomfield High School will increase the percentage of teachers who implement with fidelity a standards-based curriculum across all content areas, Grade 9 – Grade 12, with instruction and assessment practices aligned to the CT State Standards, Social Studies Frameworks, Next Generation Science Standards, Advance Placement (AP) Content Course Standards, Junior Reserved Officer Training Corps (JROTC) Standards, World Language, CTE and National Core Arts Standards and the redesigned PSAT/SAT Suite of Assessments.

Core	Staff/Team	Resources	Action Steps	Fidelity Indicators	Timeline	Measures of Adult Progress	Intended Outcomes (Early
Strategies	Leading the	and Learning					Evidence, Short Term
	work	Needed					Impact, Longer Term
							Outcomes)
Develop	 Bloomfie 	Early	Implement	Published school	September,	Bloomfield High School	Increased in student
non-	ld High	Release	professional	professional	2017 through	leadership team will report	achievement through the,
negotiable	School	Wednesd	development	development plan	June, 2018	student progress using a	 Analysis of student
profession	Leadersh	ays	opportunitie	and schedule,		tiered approach.	work
al	ip Team	 Monthly 	s based on	based on	Interdisci-	• 100% percent of	 Job embedded
developme	Math	District-	staff needs	standards, data	plinary data	Bloomfield High School	professional
nt modules	Coach 7-	wide	as	analysis, and	teams meet	students below grade	development
in the	12	professio	determined	teacher reflection	weekly within	level will show	 Vetting of tasks and
various	Dean of	nal	through	will be completed	the school day.	academic improvement	assessments
content	Students	develop	student data	and ready for		above normal annual	 Collaborative
standards	 Departm 	ment	analysis, the	implementation in	Grade level	growth on the Degrees	scoring of tasks and
and	ent	 Connecti 	Teacher	August 2016 and	data teams	of Reading Power	assessments
assessmen	Coordina	cut	Evaluation	posted on the	meet monthly	Assessment,	as measured by targeted
ts and	tors	Common	System (T-	Shared Drive.		Performance Tasks, AP,	growth on the Degrees of
research-	 Teacher 	Core of	EVAL), and		School-wide	Perkins, NGSS	Reading Power Assessment,
based	Leaders	Teaching	teacher	Each certified	data team	Assessment, ACT,	Performance Tasks, AP,
instruction	 PD PLC 	Rubric	surveys.	staff will maintain	meets	Accuplacer and the	Perkins, NGSS Assessment,
al	 Central 			a transcript of	monthly.	Redesigned PSAT/SAT as	ACT, Accuplacer and the
strategies.	Office		Consultation	required	and	measured by the	Redesigned PSAT/SAT as
			with	professional	2 nd Wednesday	assessments given in	measured by the
Utilize data			Department	development.	of every month	the spring, 2018.	assessments given in the
gathered			Coordinators			More than one year	spring, 2018.
through						below grade level must	

the data team process to support further growth in foundation al teaching strategies across the school.			School-wide Data Team Meetings	Administrator Leaders will maintain attendance log, agenda, and content folder of all professional development provided		make at least two years growth or more One year below grade level must make at least 1.5 years growth or more On grade level must make at least a one year growth or more Bloomfield High School will realize a 50% reduction in the percentage of students testing at Below Standard. Teacher feedback following professional development sessions with 80-100% satisfaction rate.	
Utilize the district provided curriculum template and continue the developme nt of rigorous curricula aligned to	 Bloomfie Id High School Leadersh ip Team Math Coach 7- 12 Dean of Students Departm ent 	 Time Funding Curriculu m writing professio nal develop ment 	Implement curriculum units of study and align all content area resources to the Redesigned PSAT/SAT and course content standards	Weekly school- wide professional development and curriculum writing sessions will focus on generating rigorous curricula and assessments, aligned to the various course content standards and the	September, 2017 through June 2018 At least one "Early Release Wednesday" is dedicated to curriculum writing. Additional opportunities	100% of Bloomfield High School's curricula will align to the Redesigned PSAT/SAT, CT Core Standards, Perkins Standards, Advanced Placement Governing Board, World Language Standards, Social Studies Frameworks and CTE and Next Generation Science Standards.	100% of Bloomfield High School's curricula will align to the Redesigned PSAT/SAT, CT Core Standards, Perkins Standards, Advanced Placement Governing Board, World Language Standards, Social Studies Frameworks and CTE and Next Generation Science Standards.

the various content standards & redesigned PSAT/SAT, Perkins and CCSS.	Coordina tors • Teacher Leaders		Creation of course syllabi, unit assessments, curriculum maps, 8-9 common formative assessments, three performance tasks per course.	Redesigned PSAT/SAT. Staff attendance at professional development. Monthly updates from departments at Early Release Wednesday Professional Development	for staff to write curriculum after school or outside of the normal work day.	Process Data-An audit will be conducted of: Course syllabi, curriculum maps, unit assessments, common formative assessments, performance tasks, and benchmarks, data team meetings held for every content area/course, CLOSE Reading Surveys. Achievement Data PSAT/SAT	100% of Bloomfield High School course syllabi, curriculum maps, and updated curriculum will be available online.
						 AP NGSS Assessment Perkins Accuplacer Performance tasks/Benchmarks Common formative assessments 	
Embed the	• Bloo	 Upda 	Provide	• Teacher	Every class	100% of teachers will	100% of Bloomfield High
Common	mfiel	ted	weekly	transcript of	period, every	incorporate lesson planning	School certified staff
Core State	d	CCT	professional	professional	day from	and instructional strategies	members will score an
Standards	High	Rubri	development	development	September,	based on data analysis and	average of three or better
and the	Scho	CS .	sessions with	attended	2017 through	next steps determined	on all four domains
reading,	ol 	and	a focus on	 Attendance 	June 2018	during the data team	(Classroom Environment,
language,	Lead	Profe	numeracy	sheets		process.	Planning for Active Learning,
and math	ershi	ssion	and literacy	 Portfolio of 		Number and	Instruction for Active
domains of	р	al	in all content	professional		percentage of	Learning, and Professional
the	Tea	Deve	areas	development		student activity on	Responsibilities and Teacher
redesigned	m	lopm	 CCSS for 	modules		Khan Academy and	Leadership) the redesigned
PSAT/SAT		ent	ELA, SS,			analysis of student	CCT Rubric in the Teacher

in lesson planning and instruction al delivery as measured by the Teacher Evaluation system and student achieveme nt growth.	 Math Coac h 7- 12 Pean of Goal Stud ents ents Cent ral Offic e and Teac her Lead ers T- Evalu Com 	Numerac y, Science, Social Studies and CTE Generati ng text depende nt question s Generati ng Generati ng CTE Student activity on Khan Academy Generati ng Common Formativ e Assessm ent T-EVAL observation rubrics Instructional and assessment artifacts uploaded in T- Eval Student activity on Khan Academy Courriculum Maps and Course Assessm ents Syllabi	performance data. Numeracy benchmark assessment Performance task benchmark assessment CLOSE Reading Surveys for Literacy & Numeracy Curriculum Unit Assessments Monthly CFAs Degrees of Reading Power results CAPT Science Redesigned PSAT/SAT Portfolio

a CLOSE posted in
CLOSE posted in Page ding Power School
Reading Power School
Conducti
ng Viable
Argumen
ts and
critique
the
reasonin
g of
others
Use of
school-
wide
rubrics
Problem
solving
Distracto
r
Rationale
Rationale
Writing
Density
Plot
Assessm
ent
Validity
Protocol
Effect
Size
Analyzin
g '
Question
Quality

Curriculu
m
Teachers
provide
instruction
aligned to
the course
content state
standards
and
Redesigned
PSAT/SAT
Suite of
Assessments
All teachers
provide a 5-
10 minute
rigorous
Cognitive
Conditioning
problem
daily,
mirroring
language and
math
questions on
the Parlaciona d
Redesigned PSAT/SAT
PSAT/SAT Suite of
Suite of
Assessments

and a rigorous assessment to School Leadersh t system aligned with the Coach 7-Course 2 Content Standards and Bedesigne d PSAT/SAT Suite of Assessmen ts st Safessmen ts Assessmen ts Dean of Students and ent Coordina tors Suite of Assessmen ts Dear of Assessmen ts Site of Assessmen ts Dear of Assessmen ts Dear of Students and ent Coordina tors Suite of Assessmen ts Dear of Students and ent Coordina tors Suite of Assessmen ts Dear of Students and ent Coordina tors Suite of Assessmen ts Dear of Students and ent Coordina tors Suite of Assessmen ts Dear of Students and ent Coordina tors Suite of Assessmen ts Dear of Students and ent Coordina tors Suite of Assessmen ts Dear of Students and evelop ents and anchors for Coordina tors Suite of Assessmen ts Dear of Students and evelop ents and and data teams to: all official forms that are: and data outlined in the dates outline	Develop	Bloomfie	• Time	using content.	Data teams will	During	100% percent of Bloomfield	Increased in student
	rigorous assessmen t system aligned with the Course Content Standards and Redesigne d PSAT/SAT Suite of Assessmen	School Leadersh ip Team Math Coach 7- 12 Dean of Students Departm ent Coordina tors Teacher	 Early Release Wednesd ays Monthly District professio nal develop 	meetings and data teams to: Vet Common Formativ e Assessm ents and anchors for construct ed response s per content course Vet Performa nce tasks/be nchmark s per content course	 Creating and vetting CFAs and Performance Tasks Calibrated and collaborative scoring of student tasks Progress monitoring Analysis of data Each teacher within their content area, creates three numeracy question aligned to the Eight Standards of Mathematical 	dates outlined in the district calendar from September, 2017 through	 are: More than one year below grade level One year below grade level On grade level Will show an improvement above normal annual growth on the monthly CFAS (8-9 per course), Performance tasks/Benchmarks (3 per course) Degrees of Reading Power Assessment, the School-wide Numeracy Assessment, AP, Perkins, NGSS Assessment, ACT, Accuplacer, and the Redesigned PSAT/SAT as measured by the assessments given in the 	 Analysis of student work Job embedded professional development Vetting of tasks and assessments Collaborative scoring of tasks and assessments as measured by targeted growth on the Degrees of Reading Power Assessment, Performance Tasks, AP, Perkins, NGSS Assessment, ACT, Accuplacer and the Redesigned PSAT/SAT as measured by the assessments given in the

process	
of	
collabora	
tive	
analytical	
scoring	
• Progress	
monitor	
student	
performa	
nce	
• Analyze	
student	
work and	
data	
• Use of	
school-	
wide	
rubrics	
• Problem	
solving	
• Distracto	
r	
Rationale	
• Rationale	
Writing	
• Density	
Plot	
• Assessm	
ent	
Validity	
Protocol	
• Effect	
Size	
Size	

• An	alyzin		
g			
Qu	estion		
Qu	ality		
• Cu	rriculu		
m			

Area of Strategic Work: Positive School Climate

Vision Statement: By June, 2018, Bloomfield High School will create a supportive community that demonstrates enthusiasm for learning and respect toward all students and staff.

Core	Staff/Team	Resources and	Action Steps	Fidelity Indicators	Timeline	Measures of	Intended Outcomes
Strategies	Leading the	Learning				Adult Progress	(Early Evidence, Short
	work	Needed					Term Impact, Longer
							Term Outcomes)
Utilize data	 Bloomfield 	 Annual 	Define and	School-wide	September,	There will be a	100% of Bloomfield High
gathered	High	Climate	track data	assemblies and	2017	50% decrease	School students will
from the	School	Survey	related to	lessons during	through June	in the number	answer favorably to the
District	Leadership	• Time	mean-spirited	mentoring	2018 based	of mean	question, Mean spirited
Climate	Team		and bullying	focusing on mean-	on the	spirited and/or	behavior is NOT a
Survey to	Math		behavior.	spirited and	results of the	bullying	problem at this school.
define areas	Coach 7-12			bullying behavior.	spring	incidents	
of need in	 Dean of 				climate	during the	100% of Bloomfield High
order to	Students		Define and	Staff	survey	2017-2018	School students will
create	 Departmen 		track data	communication	results.	school year.	answer that they like
positive	t		related to	logs turned into to			going to school at
social/emotio	Coordinato		parent	administration	September,	90% of	Bloomfield High School
nal	rs		communicatio	regularly.	2017	students will	as measured by the 2018
environment	 Teacher 		n around		through June	respond	Bloomfield High School
S.	Leaders		student		2018 based	favorably to	Climate Survey.
	 Climate 		progress in		on the	the	
	Committee		classes.		results of the	Safety/Climate	
					spring	questions on	
					climate	the Annual	
					survey	Climate Survey.	
					results	100% of the	
						BHS	
						community	
						expects that	
						our family and	
						community	
						engagement	

						rating will improve from 84% to 97% as measured by the 2018 District Climate Survey.	
Identify and implement research based school climate strategies targeted to the needs of Bloomfield High School.	 Bloomfield High School Leadership Team Math Coach 7-12 Dean of Students Departmen t Coordinato rs Teacher Leaders Climate Committee SRBI Team 	 Profession al developme nt opportuniti es Time 	Develop a Student Advisory Board to develop opportunities to celebrate successes and combat negative behaviors. Hold bi- monthly mentoring sessions Celebrate student achievement Honor Roll dinners	Implementation campaign to communicate student academic success, celebrated overtly: Parent Newsletter Warhawk Weekly Weekly informational calls home PTO Presentations Bloomfield Messenger Hartford Courant BPS APP Brad Davis I Heart Radio	Fall , Winter, and Spring Sports Seasons After school clubs meet weekly afterschool Mentoring groups meet weekly after school September, 2017 through June 2018	Number of students involved in an extracurricular activity. Staff attendance at activities. Number of staff involved in coaching or being a club advisor. Monthly sports/club newsletter.	100% of Bloomfield High School Students are involved in at least one extra-curricular activity during the 2017-2018 80% of Bloomfield High School students will make honor roll at least once during the 2017-2018 school year. The chronic absenteeism rate for high needs students at Bloomfield High School will decrease from 10.8% to below 5.0% as measures by the Next Generation Accountability Index The chronic absenteeism rate for all students at

Sports awards banquets DRP/PSAT/SAT /AP/Perkins Celebrations Weekly "Shout outs" Student of the month Sons of Solomon Young Men's and Women's Leadership Windsor Federal Savings Bank Extra-curricular activities Prosser Library	Bloomfield High School will decrease from 9.0% to 4.0% as measures by the Next Generation Accountability Index • Partner with The Governor's Prevention Network and its E3: encourage, Empower, Engage Advisor Program which assist us in effectively implementing the peer to peer E3 program at our school.
Prosser Library Bloomfield Police Department	

	Niagara		
	Bottling		
	Company		
	Village Pizza		

Area of Strategic Work: Family & Community Engagement

Vision Statement: By June, 2018, Bloomfield High School Schools will be characterized by strong community partnerships; families who are active participants in their children's education and deeply engaged in key high school activities; and community members who have a strong sense of stewardship for all of Bloomfield High School students.

Core	Staff/Team	Resources	Action Steps	Fidelity	Timeline	Measures of Adult	Intended Outcomes (Early
Strategies	Leading the	and Learning		Indicators		Progress	Evidence, Short Term Impact,
	work	Needed					Longer Term Outcomes)
Build and maintain strong community partnerships.	 BHS Lead ershi p Dean of Stud ents Math Coac h 7- 	 Pare nt Track er Priori ty 4 Com mitte e Distri ct 	Create opportunitie s for community partners to contribute to our vision and to share knowledge, resources, and	Develop a survey for students to determine areas of interest. • Guest Speakers • Assemblies • Community Service • Internships	Septembe r, 2017 through June 2018	Bloomfield High School students will be productive contributors to the school and community through extra- curricular activities, community service and internships.	 100% of graduates will earn at least three post-secondary credits prior to graduation. 100% of Bloomfield High School students will complete at least 20 hours of community service before graduation. Bloomfield High School
	12 • Famil y/Sc hool Liais on • Departme nt Coor dinat ors • Teac hers	Data Tea m Minu tes • Annu al Clim ate Surv ey	opportunitie s. Annual College Fair Do Somethi ng Club Toy Drive Food Drive Commun ity Service	Enlist the School/ Family Liaison to communicate interests to community partners Develop a Career Day Transition Club		Publish a directory of all Bloomfield High School Community partners. Communicate P.R.I.D.E. (Preparedness, Respect, Integrity, Dedication, and Excellence) to families and	will host at least six thematic assemblies per grade by June, 2018. The Bloomfield High School Graduation Rate will increase to 96% as measured by the targeted growth rate set by the Bloomfield Public Schools and State of Connecticut Department of Education on the Next Generation Accountability Index.

an	d	(Turkey	community
Sta	aff	Drive)	partners.
• Cli	im •	Assembli	
ate	e	es	Bloomfield High
Co	om	(National	School Vision and
mi	itte	Guard	Mission
е		Leadersh	communicated to
		ip Series,	families and
		Shipman	community
		and	partners.
		Goodwin	
		Law Day,	Monthly
		Distracte	Community
		d Driving	Newsletter
		Program)	
	•	Manches	Community
		ter	Partner "Shout
		Commun	Outs"
		ity	
		College	
		Goodwin	
		College	
		Commun	
		ity	
		College	
		UCONN	
		College	
		Board	
		McDonal	
		ds	
		Select PT	
		BSN	
		Sports	

• BATV
Metlife
Travelers
Asnuntuc
k k
Commun
ity
College
Develop a
system of
building
internship
opportunitie
s with local
community
partners.
Windsor
Federal
Savings
Bank
Foodshar
e e
Bloomfie
ld Police
Departm
ent
Bloomfie
ld Fire
Departm
ent
Sons of
Solomon
• YWCA

		Bloomfie Id Leisure Services U.S. Army America n Red Cross BATV Prosser Library Asnuntuc k Commun ity College		
Ensure effective involvement of parents and families in school initiatives and activities.	BHS Lead ershi p Dean of Stud ents Math Coac h 7- 12 Famil y/Sc hool Mt Lead nt Track er Priori ty 4 Com mitte e Distri ct Data Tea Minu tes	Utilize the results of the Annual measure pare involvement a measured by Parent Tracker to track parent involvement. Utilize Parent Tracker to track parent involvement. Open House	June 2018 increase the student	 Increase the parent/guardian participation in PTO by 300% At least 70% of Bloomfield High School parents will attend parent conferences in December and March 100% of Bloomfield High School students will have at least one positive monthly call or email made by each of their teachers

Liais • A	nnu • PTO	Student
on a	Freshma	Assistance • The Bloomfield High School
	im n Parent	Team retention rate will drop
·	e Orientati	Meetings with below 7% by August of 2018.
	ırv on	Students
Coor		Home Visits The chronic absenteeism rate
dinat	Teacher	 "Staffings" for high needs students at
ors	Conferen	Referral to JRB Bloomfield High School will
• Teac	ces	decrease from 10.8% to
hers	Sports	below 5.0% as measures by
and	Award	the Next Generation
Staff	Banquets	Accountability Index
• Clim	Financial	Drop in the chronic
ate	Aid Night	absenteeism rate • The chronic absenteeism rate
Com	Sophom	to 4% or below. for all students at Bloomfield
mitte	ore/Juni	Weekly High School will decrease
e	or	meetings from 9.0% to 4.0% as
	Planning	with measures by the Next
	Night	Attendanc Generation Accountability
	Honor	e Clerk Index
	Roll	Student
	Dinners	Assistance
	NHS	Team
	Inductio	Data
	n	Analysis
	Ceremon	Monthly
	У	meetings
	SBAC/CA	with
	PT/CMT/	Assistant
	PSAT/SA	Superinten
	T/AP/Per	dent of
	kins	Accountabi
	Celebrati	lity and
	on	

 Annual Scholasti c Awards Ceremon y Graduati on Create opportunitie s for parents and family members to become active participants in their child's education. 	Performan ce Monthly opportunities to recognize students for achievement and improvement. Student of the month PTO student of the month Rotary Student of the month National Honor Society National French and Spanish Honor Society Honor roll Smarter	Bloomfield High School will recognize 100% of their students at least once during the 2017-2018 school year.
child's	French and Spanish Honor Society Honor roll	